

SFP Single Fiber 120 km transceiver | 1G ZX Ethernet

#### **Datasheet**

# SFP Optical Transceiver Product Features

- 1000BASE-ZX Ethernet 31dB SFP
- 120 km ZX SFP for SMF @ 1.25Gbps
- 1490Tx-1550Rx DFB+APD Laser 120 km SFP
- 0°C 70°C Temperature Extended/Industrial Available
- 2-Wire Interface Digital Diagnostic Monitoring (SFF-8724)
- Hot-swappable for SFP LC ports
- OptoSpan 1 year standard warranty
- Use with Finisar, Avago, JDSU & networks not requiring OEM compatibility
- SFP MSA / IEEE Std 802.3
- RoHS compliant
- \* For OEM Compatibility, use Platinum Series Part# PSFP-11DB49K120

#### SFP-11D-K120B49



- 1.25Gbps Gigabit Ethernet
- Fibre Channel 1x
- Switch to Switch Interface
- Other Optical Links

## **Description**

OptoSpan SFP-11D-K120B49 is a Single Fiber BiDirectional 1000BASE-ZX Ethernet SFP transceiver designed for long distance optical communications up to 120 km with signaling rates up to 1.25Gbps.

OptoSpan 1Gb Single Fiber optical transceivers are compatible with many brands such as Finisar, Avago, JDSU and network environments that do not require any special compatibility. For networks that require special OEM compatibility, such as CISCO, BROCADE, JUNIPER, ALCATEL, HP, NORTEL, EMC, QLOGIC and other OEMs, consider OptoSpan Platinum OEM Series transceiver model# PSFP-11DB49K120.

All OptoSpan long-reach SFP s are ROHS compliant, allow for real-time diagnostic monitoring as per SFF-8472 and designed to meet Multi-Source Agreement (MSA) standards for Single Fiber BiDirectional (BiDi) transceivers with LC interface.

#### Optical Budget Calculation for 120 km SFP Optical Transceiver

SFP-11D-K120B49	Distance: 120 km				<b>Fiber:</b> 1490Tx-1550Rx SMF	
	Tx Min dBm	Tx Max dBm	Rx Min dBm	Rx Max dBm	Link Attenuation dB	Power Budget dB
Product Specifications	-1	4	-32	-7		
Optical Calculation Results			-27.6	-22.6	26.6	31



# SFP Single Fiber 120 km transceiver | 1G ZX Ethernet General Specifications

Parameter	Unit	Min.	Тур.	Max
Absolute Maximum Ratings				
Maximum Supply Voltage	V	0		4
Storage Temperature	oC	-40		+85
Case Operating Temperature	oC	0		+70
Recommended Operating Condition				
Supply Voltage	V	3.13		3.45
Supply Current	mA			500
Data Rate	Gbps		1.25	

### **Electrical Characteristics**

Parameter	Unit	Min.	Тур.	Max
	Transmitt	er		
Differential Input Voltage Swing	mVpp	400		1800
Input Differential Impedance	ohm	90	100	110
Transmit Disable Voltage - High	V	2.4		Vcc
Transmit Disable Voltage - Low	V	0		0.8
Transmit Fault Voltage - High	V	2.0		Vcc
Transmit Fault Voltage - Low	V	0		0.8
Receiver				
Differential Output Voltage Swing	mVpp	400		1800
Differential Output Impedance	ohms			
LOS Output Voltage - High	V	2.0		Vcc
LOS Output Voltage - Low	V			0.8



#### SFP Single Fiber 120 km transceiver | 1G ZX Ethernet

# **Optical Characteristics**

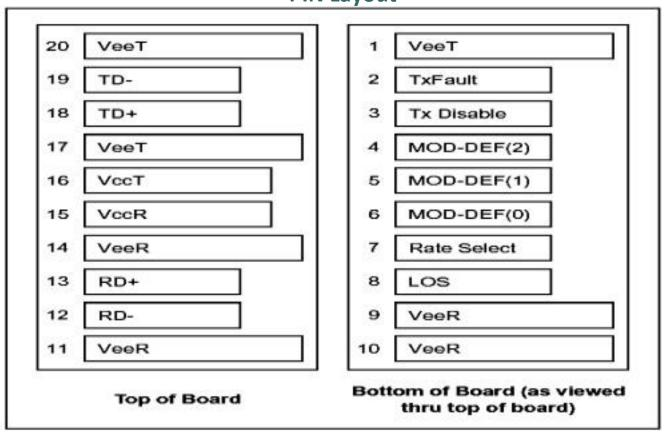
Parameter	Unit	Min.	Тур.	Max
Transmitter				
Output Optical Power	dBm	-1		4
Optical Extinction Ratio	dB	9		
Optical Wavelength	nm	1460	1490	1520
Spectral Width	nm			.88
Side Mode Suppression Ratio	dB	30		
Receiver				
Optical Center Wavelength	nm	1530	1550	1570
Receiver Sensitivity @ 1.25Gbps	dBm	-32		-7
LOS DE-Assert	dBm			-32
LOS Assert	dBm	-45		

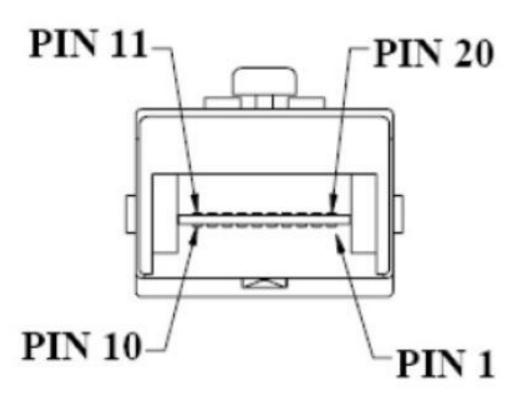
### **Laser Safety**

This is a class 1 Laser Product according to IEC 60825-1:1993:+A1:1997+A2:2001. This product complies with 21 CFR 1040.10 and 1040 except for deviations pursuant to Laser Notice No. 50, dated July 26, 2001.

# **Optospan**

SFP Single Fiber 120 km transceiver | 1G ZX Ethernet PIN Layout





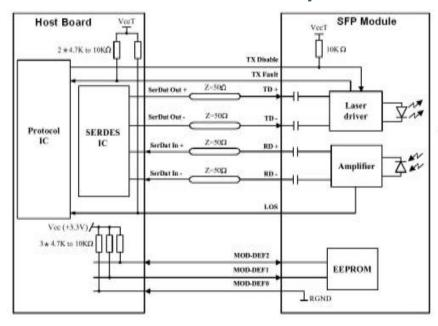


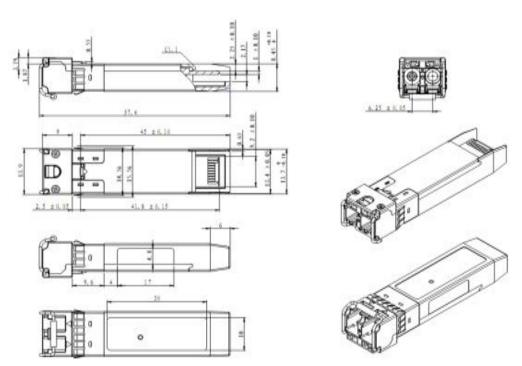
# SFP Single Fiber 120 km transceiver | 1G ZX Ethernet PIN Functions

Pin#	Name - Description
1	Transmitter Ground
2	Transmitter Fault Indication
3	Transmitter Disable
4	SDA Serial Data Signal
5	SCL Serial Clock Signal
6	TTL Low
7	Not Connected
8	Loss of Signal
9	Receiver ground
10	Receiver ground
11	Receiver ground
12	Inv. Received Data Out
13	Received Data Out
14	Receiver ground
15	Receiver Power Supply
16	Transmitter Power Supply
17	Transmitter Ground
18	Transmit Data In
19	Inv. Transmit Data In
20	Transmitter Ground
21	
22	
23	
24	
25	
26	
27	
28	
29	
30	



# SFP Single Fiber 120 km transceiver | 1G ZX Ethernet | Mechanical Layouts





OptoSpan reserves the right to make changes or to discontinue any optical product or service without any notice. Applications and features described herein are for illustrative purposes only. OptoSpan makes no representation of warranty that such applications or features will be suitable for any specific use or compatibility without further testing or modifications. Not responsible for typographical errors.