Platinum OEM Series

PSFP-CPRBXXM100

SFP 100m transceiver | Cisco Compatible 1G 10/100/1000 BASE-T Designed for OEM networks such as Cisco, HP, Juniper, Brocade, Alcatel etc.

Datasheet

SFP Optical Transceiver Product Features

- Exclusive Japanese OSAs for Ultimate Reliability
- 10/100/1000 BASE-T SFP
- 100m Duplex SFP for Copper @ 1.25Gbps •
- Laser 100m SFP •
- 0°C 70°C Temperature Extended/Industrial Available
- 2-Wire Interface Digital Diagnostic Monitoring (SFF-8724)
- Hot-swappable for SFP LC ports •
- **Extended 2 Years Warranty**
- **Tested and Certified in Brand Specific Networks and Target Applications**
- Assembled Using Highest Quality Raw Components
- SFP MSA / IEEE Std 802.3 & ROHS

Description


Platinum OEM Series PSFP-CPRBXXM100 is a Cisco Compatible Duplex 10/100/1000 BASE-T SFP transceiver designed for long distance optical communications up to 100m with signaling rates up to 1.25Gbps.

OptoSpan Platinum OEM Series 1.25Gbps Duplex optical transceivers have undergone rigorous qualification and certification testing to provide End-to-End Compatibility using switching equipment from CISCO, BROCADE, JUNIPER, ALCATEL, HP (select models), NORTEL, EMC, QLOGIC and other OEMs.

All OptoSpan Platinum OEM Series long-reach SFP s are ROHS compliant, allow for real-time diagnostic monitoring as per SFF-8472 and designed to meet Multi-Source Agreement (MSA) standards for Duplex transceivers with LC interface.

| PSFP-CPRBXXM100 | Distance: 100m | | | | Fiber: Copper | |
|-----------------------------|----------------|---------------|---------------|---------------|------------------------|-----------------------|
| | Tx Min dBm | Tx Max dBm | Rx Min dBm | Rx Max dBm | Link Attenuation dB | Power Budget dB |
| Product Specifications | | | | | | |
| Optical Calculation Results | | | | | | |

Optical Budget Calculation for 100m Platinum OEM SFP Optical Transceiver



- 10/100/1000Base-T
- SGMII Interface
- Router/Server Interface

Platinum OEM Series

SFP 100m transceiver | Cisco Compatible 1G 10/100/1000 BASE-T General Specifications

| Parameter | Unit | Min. | Тур. | Мах |
|---------------------------------|------|------|------|------|
| Absolute Maximum Ratings | | | | |
| Maximum Supply Voltage | V | -0.5 | | 4.0 |
| Storage Temperature | ٥C | -40 | | 85 |
| Case Operating Temperature | ٥C | 0 | | 70 |
| Recommended Operating Condition | | | | |
| Supply Voltage | V | 3.15 | 3.3 | 3.45 |
| Supply Current | mA | | | 350 |
| Data Rate | Gbps | | | 1.25 |

Electrical Characteristics

| Parameter | Unit | Min. | Тур. | Max |
|-----------------------------------|-----------|------|------|------|
| | Transmitt | er | | |
| Differential Input Voltage Swing | mVpp | 250 | | 1200 |
| Input Differential Impedance | ohm | | 50 | |
| Transmit Disable Voltage - High | V | | | |
| Transmit Disable Voltage - Low | V | | | |
| Transmit Fault Voltage - High | V | | | |
| Transmit Fault Voltage - Low | V | | | |
| Receiver | | | | |
| Differential Output Voltage Swing | mVpp | 350 | | 800 |
| Differential Output Impedance | ohms | | 50 | |
| LOS Output Voltage - High | V | | | |
| LOS Output Voltage - Low | V | | | |



SFP 100m transceiver | Cisco Compatible 1G 10/100/1000 BASE-T

Optical Characteristics

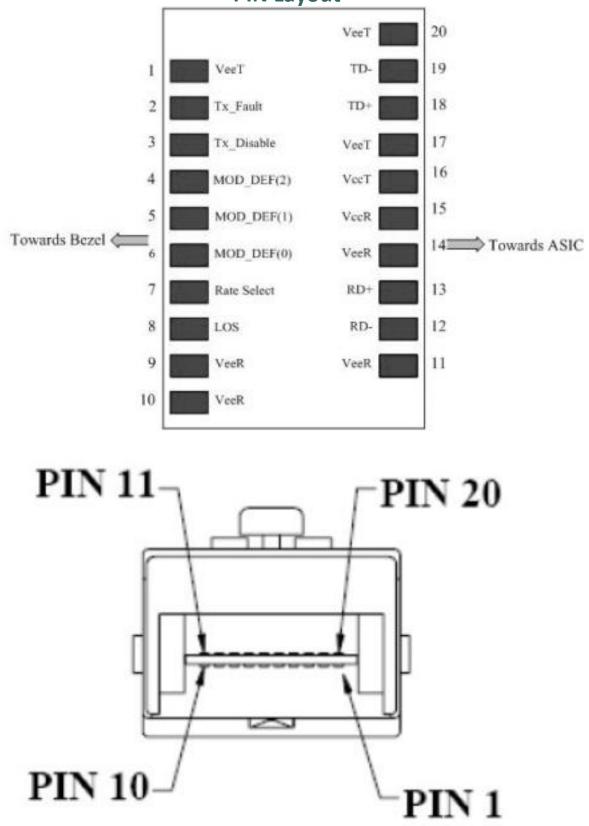
| Parameter | Unit | Min. | Тур. | Мах |
|-----------------------------|------|------|------|-----|
| Transmitter | | | | |
| Output Optical Power | dBm | | | |
| Optical Extinction Ratio | dB | | | |
| Optical Wavelength | nm | | | |
| Spectral Width | nm | | | |
| Side Mode Suppression Ratio | dB | | | |
| Receiver | | | | |
| Optical Center Wavelength | nm | | | |
| LOS DE-Assert | dBm | | | |
| LOS Assert | dBm | | | |

Laser Safety

This is a class 1 Laser Product according to IEC 60825-1:1993:+A1:1997+A2:2001. This product complies with 21 CFR 1040.10 and 1040 except for deviations pursuant to Laser Notice No. 50, dated July 26, 2001.

Platinum OEM Series

SFP 100m transceiver | Cisco Compatible 1G 10/100/1000 BASE-T PIN Layout



Platinum OEM Series

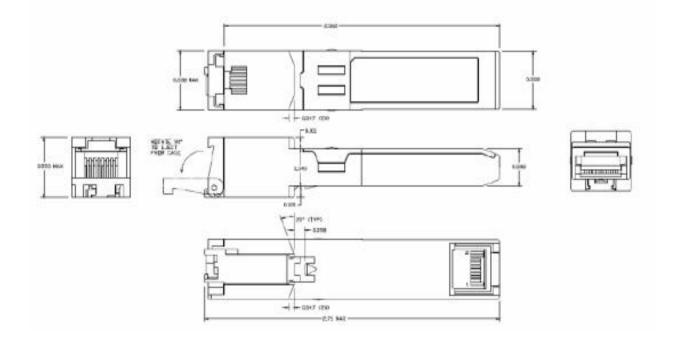
SFP 100m transceiver | Cisco Compatible 1G 10/100/1000 BASE-T PIN Functions

| Pin # | Name - Description |
|-------|------------------------------|
| 1 | Transmitter Ground |
| 2 | Transmitter Fault Indication |
| 3 | Transmitter Disable |
| 4 | Module Definition 2 |
| 5 | Module Definition 1 |
| 6 | Module Definition 0 |
| 7 | Not Connected |
| 8 | Loss of Signal |
| 9 | Receiver Ground |
| 10 | Receiver Ground |
| 11 | Receiver Ground |
| 12 | Inv. Received Data Out |
| 13 | Received Data Out |
| 14 | Receiver Ground |
| 15 | Receiver Power |
| 16 | Transmitter Power |
| 17 | Transmitter Ground |
| 18 | Transmit Data In |
| 19 | Inv. Transmit Data In |
| 20 | Transmitter Ground |
| 21 | |
| 22 | |
| 23 | |
| 24 | |
| 25 | |
| 26 | |
| 27 | |
| 28 | |
| 29 | |
| 30 | |



Platinum OEM Series

SFP 100m transceiver | Cisco Compatible 1G 10/100/1000 BASE-T Mechanical Layouts



OptoSpan reserves the right to make changes or to discontinue any optical product or service without any notice. Applications and features described herein are for illustrative purposes only. OptoSpan makes no representation of warranty that such applications or features will be suitable for any specific use or compatibility without further testing or modifications. Not responsible for typographical errors.